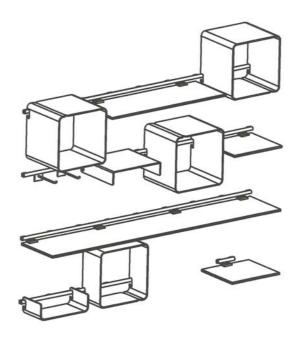
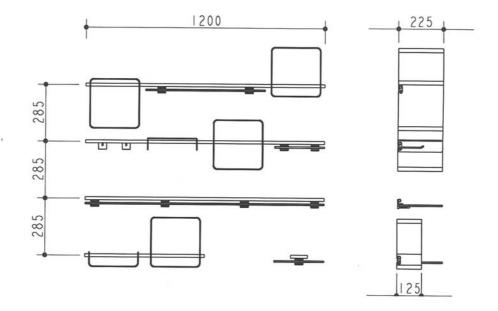


Retail system Line up





Reference:

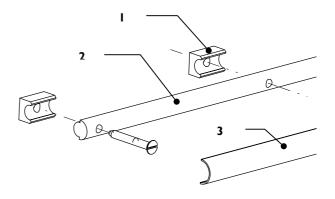
The Raling system "LINE UP" should be installed only to flat wall surfaces, because hanging up the acrilian containers to uneven walls can lead to damages at the wall.

Assembly of raling:

 Fix the sectional bar (2) together with the wall supports (1) to the wall.
Length 85 mm = 2 wall supports
Length 600 mm = 5 wall supports
Length 1200 mm = 9 wall supports

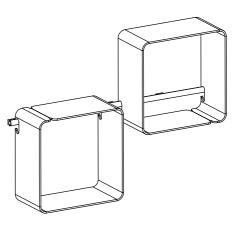
With several borders one above the other an axle base of 285 mm is recommended.

2. Clip on the covering section (3).



Hanging on containers and boards:

Containers and boards can be hanged on to the railing without tools. The elements with off center arranged hanging up position can be used alternatively downward or above.



Hanging on shelves and hooks:

- 1. Push shelf support or hook from down behind the railing and swivel downward. Examine a safe seat.
- 2. Introduce the glass shelf into the shelf support.

